Worcestershire Regulatory Services

Supporting and protecting you

Activity Report | 2024-25



Foreword

Written by Simon Wilkes (Director of Regulatory Services)

Welcome to the first Activity Report of 2024/5. We retain the usual format that members will have seen for some years. The most obvious addition, which will include more detail as we go forward relates to the page on planning and enviro-crime enforcement, which Bromsgrove and Redditch added to their partnership requirements formally.

So far in 2024/5 planning support and health and safety at work activities are both on-trend. Stray dog complaints are down on Q4 last year but higher than the previous two Q1 figures. Stray dog numbers are slightly up on the last Q4 figures, but below the same previous last year. Food safety complaints are on trend and of the 366 food interventions in Q1, only 2% yielded a Food Hygiene Rating Scheme score of 2 or less, showing the vast majority of inspected premises continue to perform well.

Information requests remain at high levels, although currently not matched by increases in planning support related activity, which we have often suggested as a driver of these. Anecdotally, managers believe that there is an increase in FOI and subject access requests under data protection requirements.

In Licensing, we have seen a slightly above average level of applications for Q1. It is possible, with competition for custom, that businesses are trying to get their summer event offers out earlier than previous years. Complaints and enquiries for licensing were similarly a high-average compared to previous years, less then 2 years ago but higher than last year.

For pollution and nuisance related work, the year started slowly with moderate levels of complaint, most likely because of the poor spring weather, so whilst numbers were up on the previous Q4, they did not reach levels seen in the two preivous Q1 periods. Public Health related complaint work, linked to nuisance, like accumulations was on trend for the period.

We hope you find the content information and, as ever please contact myself or the three Team Managers if you have any other queries.

Many Thanks

Shiko

Simon

Community Environmental Health

Written by David Mellors (Environmental Health And Trading Standards Manager)

Quarter One

The routine food hygiene intervention programme continued with support from our contractors. The recruitment process for the 5 new food safety officers agreed by the Board commenced to support this work. This is a key priority as we not only have our 2024-2025 businesses to inspect but also some 600 existing and new premises outstanding from 2023-2024. The latter have been risk assessed to ensure that we focus resources on the highest risk businesses.

Compliance continues to be very high with over 90% of premises achieving Food Hygiene Rating System (FHRS) scores for of Level 4-5. Level 3 is considered to demonstrate that premises are broadly compliant with the law, so these premises exceed the statutory requirements.

As always officers continue to find poor premises where more formal action is required. One persistently non-compliant premises (a bakery in Malvern) where the food business operator has shown reluctance over an extended period to make the serious improvements needed is currently going through the formal legal process. Officers also investigated chocolate Easter eggs at a major retailer that were found to have been nibbled by mice. Work is ongoing to bring these premises into compliance.

The aggregators (Just Eat, Deliveroo etc) now remove businesses with very poor scores from their platforms. Consequently, those poor performers wishing to partner with them tend to improve quickly and often pay for a re-rating. Getting a good FHRS score is a key driver to compliance. There are also early signs that numbers of new premises may be on an upward trend with more mobile and home-based traders registering with us. Indeed, the seemingly never-ending coffee shop openings continue, although we may now be at saturation point as several have also closed. The business closures reported appear to be mostly down to increased costs of staff, food, and energy.

We were also involved in two national initiatives in Quarter one.

• The Food Standards Agency's continuing national E Coli investigation. Worcestershire has several growers who supply the major sandwich producers and have been identified as the possible source. All the Worcestershire businesses involved have co-operated fully in providing the information requested.

• A traceability exercise on imported meat products led by the National Food Crime Unit. We worked closely with Trading Standards colleagues at the County Council on the latter as it often involved poor labelling. It is a legal requirement that food is labelled in English. In one case officers had to use an interpreter as none of the items found could be identified. The operation led to food being removed from the market.

A considerable amount of officer time was spent working with UKHSA (UK Health Security Agency) in an investigation into a Cryptosporidium outbreak at a farm in Worcestershire which received extensive media coverage. The number of reported cases ran into the hundreds and is said to be the largest known outbreak of its type. As this is also a working farm your officers had to work closely with the Health & Safety Executive on enforcement issues.

Officers also dealt with over 200 food complaints and enquiries about food premises and issued 23 Export Certificates.

In statutory nuisance work, an Abatement Notice was served on a public house in May under the Environmental Protection Act for noise from outdoor music events, and a noisy cockerel was put before the courts! Preliminary meetings were held for events including summer music festivals, and officers worked with event organisers for a previously controversial bank holiday event as well as preparation for the Christmas light switch on in Worcester.

Complex health and safety investigations continued, with your Officers attending the inquest into the death of a participant in a charity boxing event, and a dog sledging accident investigation was concluded .

Licensing

Written by Kiran Lahel (Licensing And Support Services Manager)

Quarter One

On the whole there was a slight downward trajectory in licensing enquiries at the start of the quarter which is not dissimilar to other years at Q1 where this tends to be the calmer period between Christmas and summer queries. The team however have continued to remain busy due to other priorities which have namely taken the shape of policy matters that have required significant input from the teams.

At the beginning of April, it was announced that the Pavement Licencing Scheme that was originally introduced during the covid pandemic under the Business and Planning Act 2020 were to be made permanent as of the 31st March 2024 by provisions made in the Levelling Up and Regeneration Act 2023. This has therefore involved the team putting together a new pavement licensing policy based on the new legislation for each district council and presenting the new policy to all licensing committees or similar with a recommendation to consult on each policy for implementation. In the meantime the team are continuing with the temporary scheme until such decisions are made.

A review of the Taxi Standards that were implemented by all district councils in 2022 highlighted the need to make safeguarding training for all taxi drivers mandatory. As part of the initial changes a mandatory requirement for all NEW drivers to undertake the competency certificate was introduced. This is a thorough training session looking at all aspects that are required for a taxi driver to do their role including equalities, safeguarding, communication, driver conduct and responsibilities. The feedback from drivers has remained positive and valuable but showed a uneven playing field with half of drivers now trained and others not. As a result, officers have presented reports to all district councils recommending that all drivers undertake safeguarding training and undertake refresher training every three years.

Members Training commenced across all districts in June with officers providing training to new and established members of the committee. A new interactive format has been welcomed by members and has allowed different scenarios to be played out through role play and videos which has allowed a multitude of different questions asked by councillors to get themselves ready for the role.

During the pandemic, an operation commenced to look at illegal dog breeding across Worcestershire and the results clearly brought to light the amount of people that were unlicensed and illegally selling dogs across the County. As a result, various teams across WRS including Licensing, the intelligence unit and the Dog Warden service have worked together to educate, communicate and monitor complaints in order to reduce this number in the long term. Earlier this a year a second operation commenced through the intelligence team and again they identified there still to be a large number of potential illegal dog breeding cases across the County. Although it had reduced since the first operation the numbers still signified a problem and as a result licensing officers are now investigating a number of cases that will either result in licence applications being submitted, warning letters distributed, or enforcement action being taken.

Finally, the team have been working with Technical Services and the Intelligence team on introducing a new triage process for calls and queries. Licensing remains the service with the highest volume of call and queries to the duty desk. As a result, some of these queries are referred to a licensing technical officer but could be answered by the duty officer team. Both teams have been working together to establish a set of processes that the duty officers can use to enable them to efficiently navigate through the questions/queries they receive daily. The intelligence team have highlighted from information and data collected which areas of licensing form the largest numbers of queries in order to aid prioritisation.

Technical Services

Written by Mark Cox (Technical Services Manager)

Quarter One

Our Air Quality work continued to work at pace. As well as drafting and submission of 6 Annual Status Reports by the team for all 6 Districts, a draft Air Quality Action Plan for Worcester City successfully navigated through Worcester City Council Committees. A behaviour change survey, jointly developed with Public Health also closed and the results stated to be analysed. Initial steering group meetings with key stakeholders were held for Bromsgrove and Wyre Forest District Council's in order to produce a draft Air Quality Action Plan for both by November 2024. Our AQ Behaviour Change work also has began to pick up pace starting with lots of contact with schools some of which have led to visits.

During this period the draft Contaminated Land Inspection Strategy for Redditch Borough Council was finalised. This updated strategy reviews and replaces the 2001 document taking account of changes in the Contaminated Land Statutory Guidance 2012, national policy, council policy, and sets out the Council's strategic approach to review and assessment of contaminated land. The document is due to go to RBC committee in October 2024. The strategies for the other districts will follow on the back of this draft.

Although contract work for Solihull Metropolitan Borough Council (SMBC) came to an end during April 2024 we continued to offer contracted support to Gloucester City Council (GCC), East Staffordshire (ESBC) and North Warwickshire Borough Council's (NWBC) as well as the six Worcestershire districts. This often involves reviewing complex reports provided in support of planning applications and discharge of planning condition requests. We are asked to comment on the whole range of planning applications, large and small, including residential developments, commercial, infrastructure projects, solar farms, industrial processes, extensions, change of use, conversion of buildings and any other development where contamination may be a relevant consideration.

Interesting cases to note include the demolition and redevelopment of Bromsgrove Fire Station, a fuel depot in Gloucester City and an old farm near Pinvin all for various uses including residential development.

Routine Industrial Permitting work including inspection of large industrial processes, foundries and casting through to cement processing and petrol stations all continued. No significant issues arisen apart from continuing complaints against a large manufacturing facility in the Gloucester area.

As of April 2024, the current 2 remaining COVID Advisors are continuing to assist with the Homes for Ukraine scheme along with a principal officer managing the scheme in Bromsgrove and Redditch. Throughout Q1 significant effort have been dedicated to school and college registrations, the support workers have been working with education officers and Ukrainian guest with the registration process, applications, references and have accompanied several students to college open evenings; also supported parent with worries about school documentation, attended school meeting and helped rectify any issues that arose.

In April the Homes for Ukraine team had a meeting with an external Mental Health team to discuss some complex issues and best ways to deal with them, and in May we with met with the wider Redditch Council Housing Team to build a relationship and discuss the best approach on how we can work together to support our guests on the scheme. As usual team have continued to support guests move from their hosts to independent living in either Social Housing or Private Rented Accommodation, this consists of financial advice, help setting up utilities, sourcing furniture and household goods and help getting children into schools / colleges. There were 2 new arrivals in Bromsgrove and 10 new arrivals in Redditch.

This first quarter of the new financial year is always busy from an IT development perspective as we prepare and submit most of our government returns. Over the quarter we have also taken part in various cyber security awareness activities designed to increase the security and resilience of the computer system we use. We have also worked to enhance service delivery, with these activities including regular updates and patches to our main back office system, record retention and deletions. We also offered PAT testing for all electrical equipment located in our offices and for remote working equipment. We are obliged to complete this every 2 years. Work on Service-wide projects has also continued including the Automation Project and introduction of Taxi digital Identity records. We have continued income generation work with Bromsgrove and Redditch Planning, Worcestershire Trading Standards, and Tewkesbury Borough Council's Environmental Health and Licensing.

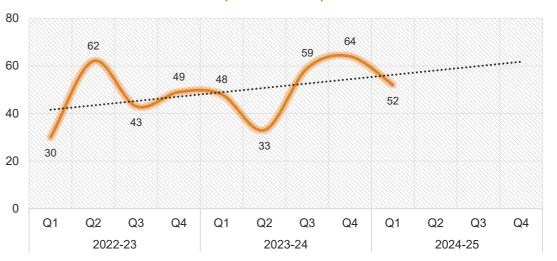
Dog Control

The data on this page outlines the number of dog control cases (complaints, enquiries, and reports of lost or stray dogs) handled by the service. Complaints received by WRS include reports of dangerous dogs, reports of dog fouling, and reports of dogs persistently straying. Complaints relating to the welfare of dogs, however, are investigated by the RSPCA and West Mercia Police unless the dog is found to be straying.

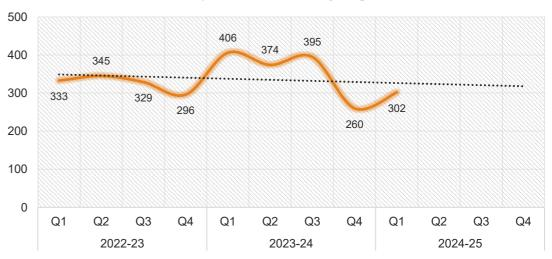
Comments

The number of cases received between 1st April 2024 and 30th June 2024 is a reduction of 2% compared to 2022/23 but a reduction of 22% compared to 2023/24. Approximately 85% of cases have been reports of lost or stray dogs with most cases categorised as "contained strays" (meaning dogs were found and held by members of the public). There has, however, been a notable increase in the number of dogs picked up with welfare concerns and subsequently requiring veterinary treatment or examination. Approximately 60% of dogs have been successfully reunited with their owners although this figure is known to vary between local authorities.

In general terms, the service receives a low number of dog control complaints and enquiries each quarter. Based on the 17 complaints received during the year to date, 11 cases have related to dogs which are persistently straying from residential properties.







Complaints and Enquiries

FOOUSAIGN

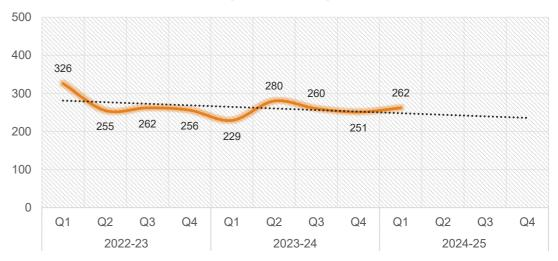
The data on this page outlines the number of food safety cases (complaints, enquiries, and notifications) received by the service and the number of food safety interventions undertaken at premises included in the Food Hygiene Rating Scheme. Complaints handled by WRS relate to food products and premises, however, complaints regarding the composition and labelling of food (including allergen labelling) are primarily investigated by Trading Standards. Enquiries handled by the WRS include requests for business advice, requests for hygiene ratings, and requests for export health certificates which are required by businesses seeking to export food to Northern Ireland, the European Union, and non-EU countries.

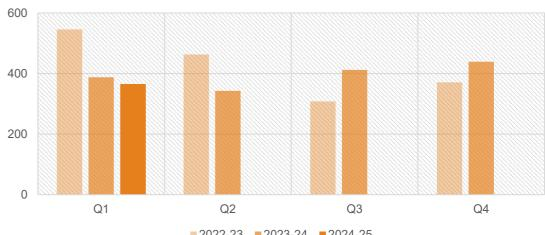
Comments

The number of cases received between 1st April 2024 and 30th June 2024 is a reduction of 20% compared to 2022/23 but an increase of 14% compared to 2023/24. The service tends to receive a greater number of enquiries than complaints. Based on the 112 complaints handled during the year to date, 70% have related to issues with food products (such as poor quality food or food containing a foreign object) and 30% have reated to poor hygiene standards or practices at food businesses.

Based on the 366 interventons undertaken during the year to date, 2% have resulted in a business being rated as "non-compliant" (issued a rating of 0, 1, or 2). A higher proportion of non-compliant ratings continue to be issued to the takeaway sector and small retailers. To find out more about food hygiene ratings, please visit https://ratings.food.gov.uk.

Complaints and Enquiries





FHRS Interventions

2022-23 2023-24 2024-25

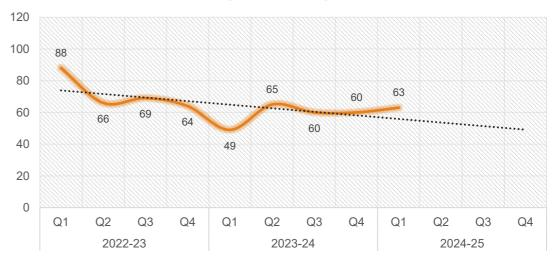
Health & Safety

The data on this page outlines the number of health and safety cases (complaints, enquiries, and reports of accidents in the workplace) received by the service. Investigations are only undertaken by WRS where they relate to premises such as retail outlets, offices, leisure services, hospitality premises, and cosmotology premises. Other premises, such as factories and medical premises, fall with the remit of the Health and Safety Executive.

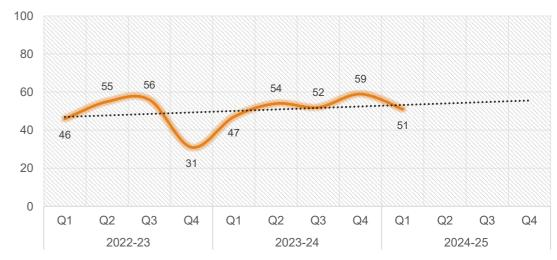
Comments

The number of cases received between 1st April 2024 and 30th June 2024 is a reduction of 15% compared to 2022/23 but an increase of 19% compared to 2023/24. Approximately 41% of cases have been reports of accidents in workplaces with most cases relating to injuries where a worker was incapacitated for more than seven days or injuries to members of the public. The most common cause of accidents continues to be slips, trips and falls (whether on the same level or from height).

Complaints and Enquiries



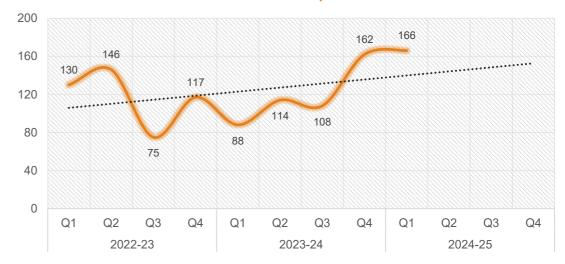
Accident Reports



Information Requests

The data on this page outlines the number of information requests received by the service. Requests for information are generally received from the public, or private sector companies, and are made under the Environmental Information Regulations, Freedom of Information Act, or General Data Protection Regulations (commonly known as Subject Access Requests). Requests for information are also received from other local authorities or law enforcement agencies and are made under the Data Protection Act (for the prevention and detection of crime or in connection with legal proceedings).

Information Requests



Licensing

The data on this page outlines the number of licensing cases (complaints, enquiries, applications, and registrations) received by the service. Complaints handled by WRS can relate to licenced and unlicensed activitiy, however, cases generally relate to the following areas:

- · Alcohol and Entertainment
- Animals
- Caravans
- Gambling
- Scrap Metal
- Sex Establishments
- Skin Piercing
- · Street Trading, Amenities, and Collections
- Taxis

Comments

The number of cases received between 1st April 2024 and 30th June 2024 is an increase of 1% compared to 2022/23 but an increase of 11% compared to 2023/24. Approximately 60% of cases have been applications and registrations with 31% being temporary event notices and 28% relating to private hire or hackney carriage vehicles.

In general terms, the service receives a higher number of enquiries (such as queries about regulations, by-laws, and licence conditions) compared to complaints. Based on the 198 complaints received during the year to date, 54% of cases have related to taxi licensing (such as reports of poor driver behaviour, unauthorised parking, or poor driving standards) and 18% have related to alcohol licensing (businesss breaching the lciensing objectives). A further 13% of complaints have related to animal licensing with most cases relating to the unlicensed breeding and/or sale of dogs.

1500 1200 1026 926 874 900 825 828 740 600 703 671 625 300 0 Q2 Q2 Q1 Q2 Q3 Q4 Q1 Q3 Q4 Q1 Q3 Q4 2022-23 2023-24 2024-25

Applications and Registrations



Complaints and Enquiries

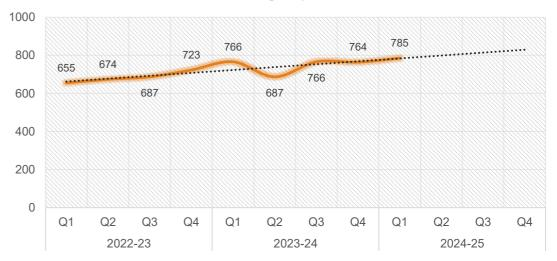
Planning

The data on this page outlines the number of planning enquiries received by the service. Planning enquiries processed by WRS are either consultations or requests to discharge planning conditions, however, enquiries only relate to the following areas:

- Air Quality
- Contaminated Land
- Environmnetal Permitting
- Food
- Health and Safety
- Nuisance
- Private Water Supplies

Comments

The number of cases received between 1st April 2024 and 30th June 2024 is an increase of 20% compared to 2022/23 and an increase of 2% compared to 2023/24. Approximately 88% of cases have been consultations for air quality, contaminated land, and nuisance; whilst 1 in 5 cases have been processed, on a contractal basis, on behalf of other local authorities.



Planning Enquiries

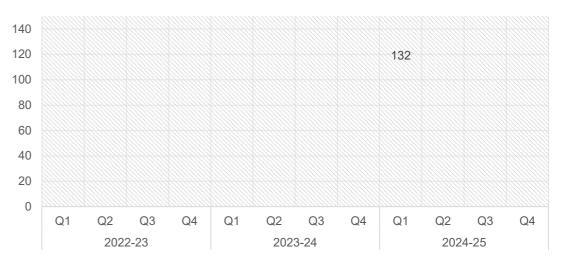
Planning Enforcement & Envrio-Grime

The data on this page shows the number of planning enforcement and enviromental crime cases (complaints and enquiries) received by the service. Complaints handled by WRS include reports of abandoned vehicles, reports of fly-tipping, reports of littering, and planning breaches at residential or commercial premises. The planning enforcement and enviomental crime functions are only delivered on behalf of Bromsgrove and Redditch Councils and have only been within the remit of the service since June 2024.

Comments

There is currently no comparable temporal data available for the planning enforcement and enviro-crime fucntions. Based on the 132 complaints recorded during the year to date, 67% have related to reports of fly-tipping and 20% have related to suspected planning breaches at residential properties.

Complaints and Enquiries



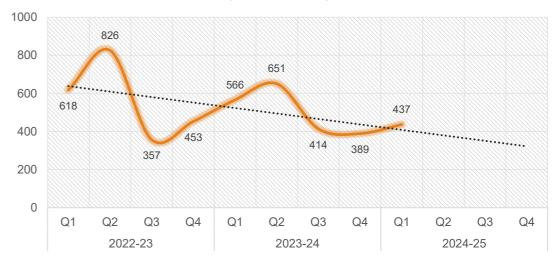
Pollution

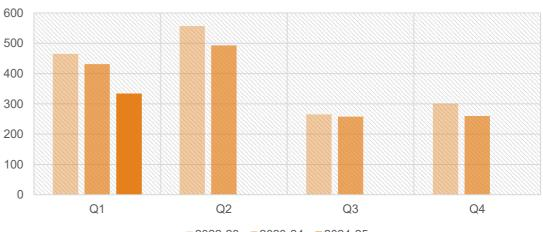
The data on this page outlines the number of pollution cases (complaints and enquiries) received by the service. Complaints handled by WRS include reports of nusiances (noise, light, odour, smoke) originating from domestic, commerical, or agricultural activity and notifications of contamination incidents.

Comments

The number of cases received between 1st April 2024 and 30th June 2024 is a reduction of 29% compared to 2022/23 and a reduction of 23% compared to 2023/24. Approximately 89% of cases have been reports of nuisances with most cases relating to noise from domestic properties (such as noise from barking dogs or noise from loud music). Other prominent nuisances commonly include nosie from hospitality businesses, smoke from the burning of domestic or commercial waste, and dust from construction sites.

Complaints and Enquiries





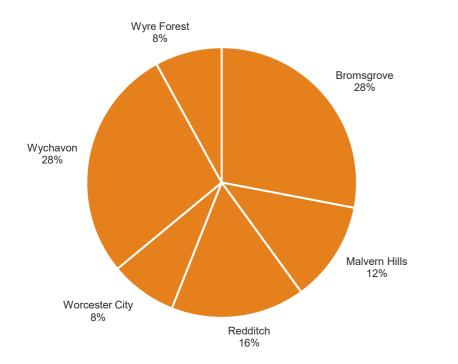
Complaints and Enquiries (Noise Only)

2022-23 2023-24 2024-25

Noise

The data on this page outlines the wards in Worcestershire which have the highest case rate in terms of noise polluation. It also shows the districts in which these wards are located.

Note: The figures in the table are cumulative and will continue to increase until the end of year report is published in April 2025. Where a ward is highlighted, it was also one of the top 10 wards featured in the 2023/24 Activity Report.



Ward	Total	Population	Rate
Barnt Green And Hopwood	11	2,951	3.73
Norton	6	3,876	1.55
Hallow	3	1,941	1.55
Droitwich Central	4	2,621	1.53
Harvington And Norton	4	2,788	1.43
Rock Hill	4	2,970	1.35
Wribbenhall And Arley	7	5,381	1.30
Perryfields	2	1,557	1.28
Cathedral	15	11,760	1.28
Bredon	3	2,645	1.13
Lodge Park	6	5,619	1.07
Warndon	6	5,661	1.06
Honeybourne And Pebworth	3	2,844	1.05
Winyates	8	8,139	0.98
Alvechurch South	3	3,105	0.97
Church Hill	7	7,991	0.88
Bewdley And Rock	7	8,457	0.83
Great Hampton	3	3,677	0.82
Batchley And Brockhill	7	8,930	0.78
Dodderhill	2	2,809	0.71
Catshill North	2	2,912	0.69
Priory	3	4,384	0.68
Pinvin	2	3,168	0.63
Drakes Cross	2	3,202	0.62
Pickersleigh	4	6,447	0.62

Public Health

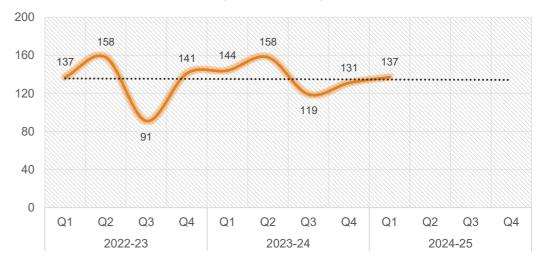
The data on this page outlines the number of publich health cases (complaints and enquiries) received by the service and the number of subsidised treatments carried out by contractors. Complaints handled by WRS include reports of accumulations and reports of pest due to the activities of local residents or businsses. Pest control treatments are only offered by four districts (Bromsgrove, Malvern Hills, Redditch, and Wychavon) as Worcester City Council and Wyre Forest District Council do not offer a subsidised pest control service.

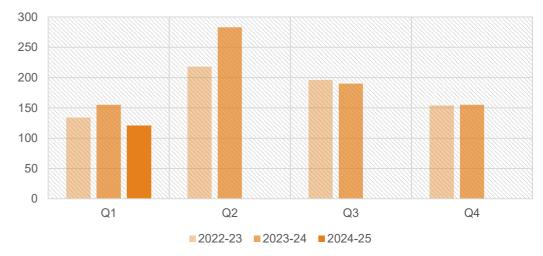
Comments

The number of cases received between 1st April 2024 and 30th June 2024 is in line with 2022/23 and a reduction of 5% compared to 2023/24. Approximately 58% of cases have related to pest control such as enquiries about domestic treatments, enquiries about sewer baiting, or complaints about pest activity caused by the actions of neighbouring residents or businesses. A further 27% of cases related to accumulations at residential properties which can also include pest control issues.

Based on the 121 domestic treatments undertaken by contractors during the year to date, 61% were due to issues with rats and 47% took place at properties in the Wychavon district.

Complaints and Enquiries





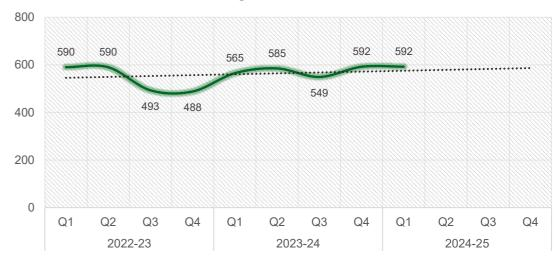
Domestic Subsidised Treatments

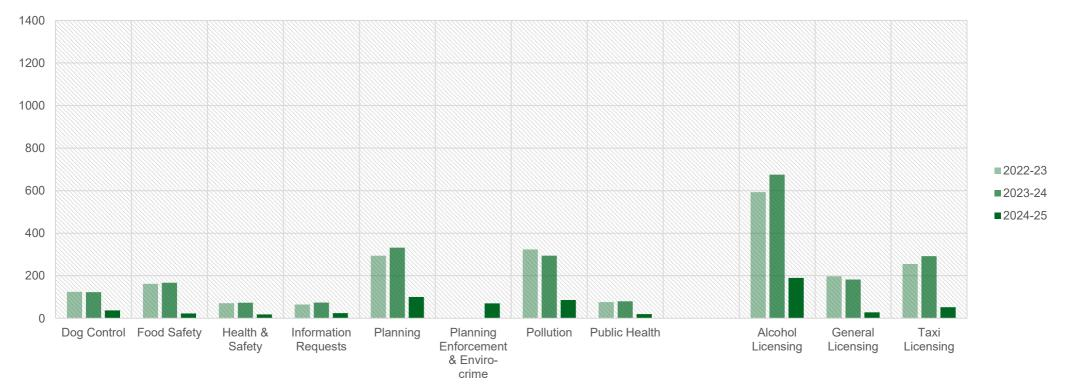
Bromsgrove

The data on this page outlines the number of Environmental Health and Licensing cases (complaints, enquiries, applications, and notificatons) received by WRS where the subject or enquirer were located in the Bromsgrove district.

Note: The chart below provides a breakdown of cases by the primary functions undertaken by the service. The figures for the current year are cumulative and will continue to increase untill the end of year report is published in April 2025. The Y axis on this chart has also been standardised so the level of demand received against each function can be broadly compared to other districts.

Bromsgrove District Council





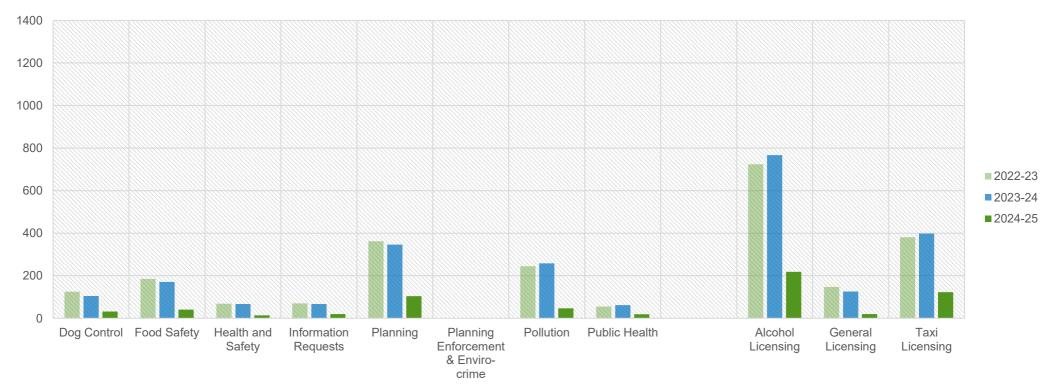
Malvern HIIIs

The data on this page outlines the number of Environmental Health and Licensing cases (complaints, enquiries, applications, and notificatons) received by WRS where the subject or enquirer were located in the Malvern Hills district.

Note: The chart below provides a breakdown of cases by the primary functions undertaken by the service. The figures for the current year are cumulative and will continue to increase untill the end of year report is published in April 2025. The Y axis on this chart has also been standardised so the level of demand received against each function can be broadly compared to other districts.

Malvern Hills District Council

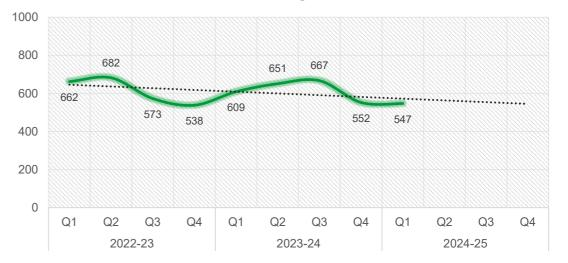


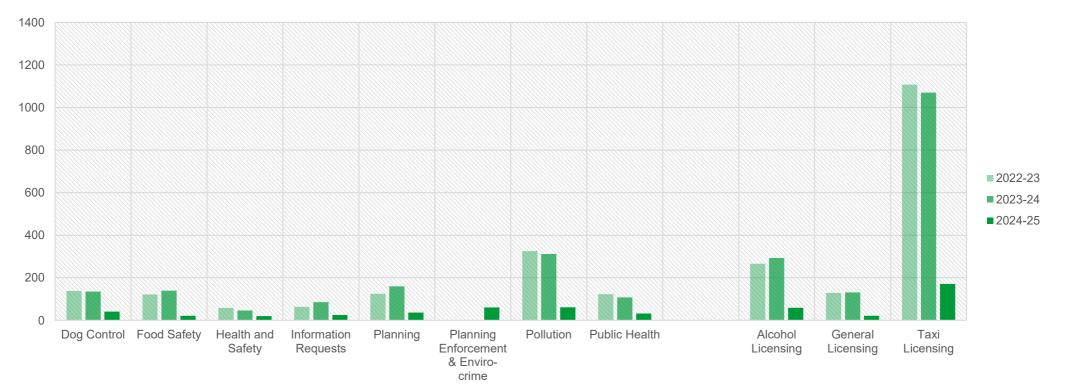


Redditch

The data on this page outlines the number of Environmental Health and Licensing cases (complaints, enquiries, applications, and notificatons) received by WRS where the subject or enquirer were located in the Redditch district.

Note: The chart below provides a breakdown of cases by the primary functions undertaken by the service. The figures for the current year are cumulative and will continue to increase untill the end of year report is published in April 2025. The Y axis on this chart has also been standardised so the level of demand received against each function can be broadly compared to other districts.



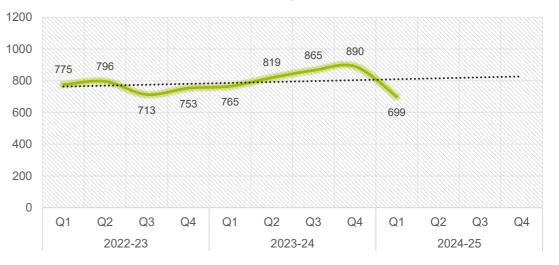


Redditch Borough Council

Worcester City

The data on this page outlines the number of Environmental Health and Licensing cases (complaints, enquiries, applications, and notificatons) received by WRS where the subject or enquirer were located in the Worcester City district.

Note: The chart below provides a breakdown of cases by the primary functions undertaken by the service. The figures for the current year are cumulative and will continue to increase untill the end of year report is published in April 2025. The Y axis on this chart has also been standardised so the level of demand received against each function can be broadly compared to other districts.



1400 1200 1000 800 2022-23 600 2023-24 2024-25 400 200 0 Dog Control Food Safety Health and Information Planning Pollution Public Health Alcohol Planning General Taxi Safety Requests Enforcement Licensing Licensing Licensing & Enviro-

crime

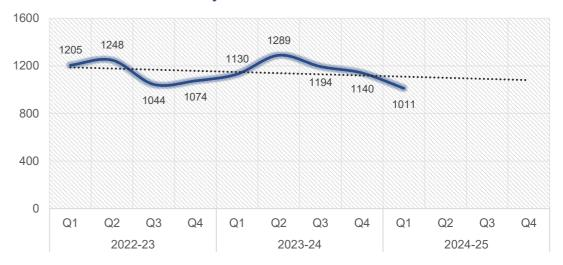
Worcester City Council

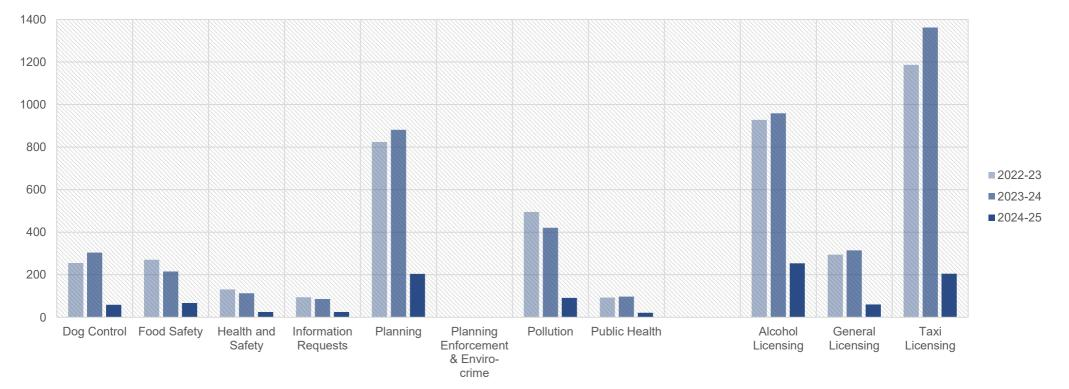
Wychavon

The data on this page outlines the number of Environmental Health and Licensing cases (complaints, enquiries, applications, and notificatons) received by WRS where the subject or enquirer were located in the Wychavon district.

Note: The chart below provides a breakdown of cases by the primary functions undertaken by the service. The figures for the current year are cumulative and will continue to increase untill the end of year report is published in April 2025. The Y axis on this chart has also been standardised so the level of demand received against each function can be broadly compared to other districts.

Wychavon District Council



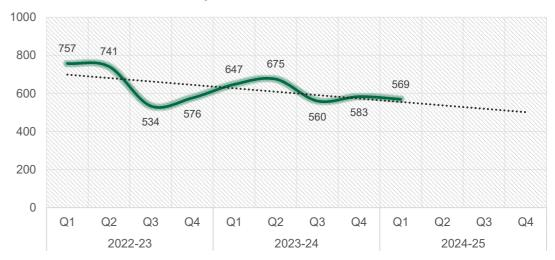


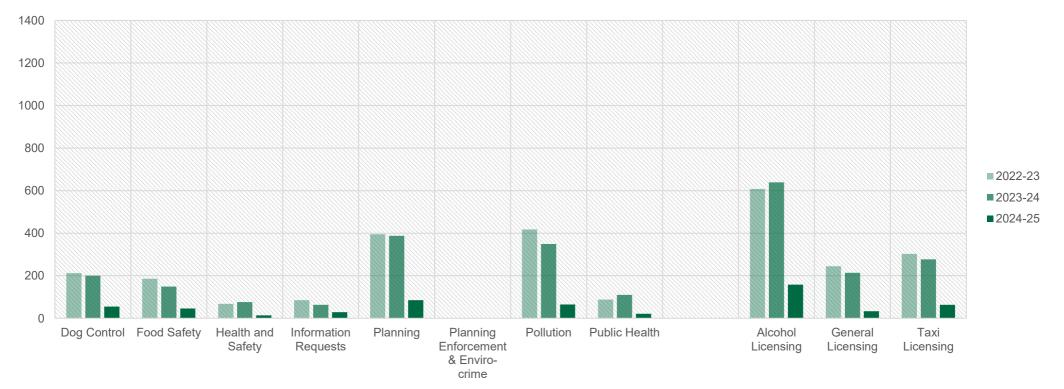
Wyre Forest

The data on this page outlines the number of Environmental Health and Licensing cases (complaints, enquiries, applications, and notificatons) received by WRS where the subject or enquirer were located in the Wyre Forest district.

Note: The chart below provides a breakdown of cases by the primary functions undertaken by the service. The figures for the current year are cumulative and will continue to increase untill the end of year report is published in April 2025. The Y axis on this chart has also been standardised so the level of demand received against each function can be broadly compared to other districts.

Wyre Forest District Council



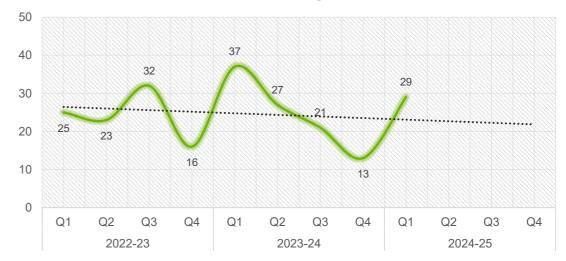


Cheltenham

The data on this page outlines the number of dog control cases (reports of lost or stray dogs) handled by the service on behalf of Cheltenham Borough Council.

The dog control work undertaken for the authority is part of a contract with two other Gloucestershire authorities to deliver the collection, kennelling, returning of dogs to owners, and rehoming of stray dog functions. The contract was renewed in ADD DATE and has been highly successful in reducing stray dog numbers for Cheltenham Borough Council as well as utilising existing WRS resource and expertise. Having said that, postpandemic stray dog numbers have been increasing year on year following the issues widely reported about dog socialisation and anxiety since as well as the current cost of living crisis.

Cheltenham Borough Council



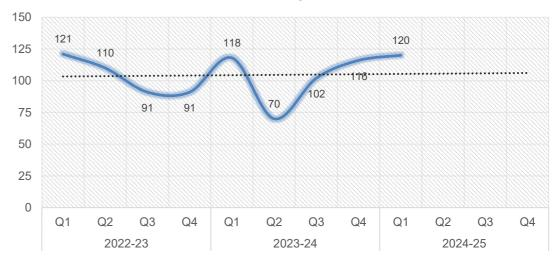
Gloucester City

The data on this page outlines the number of dog control cases (reports of lost or stray dogs), environmental information requests, and planning enquiries handled by the service on behalf of Gloucester City Council.

The dog control work undertaken for the authority is part of a contract with two other Gloucestershire authorities to deliver the collection, kennelling, returning of dogs to owners, and rehoming of stray dog functions. The contract was renewed in ADD DATA and has been highly successful in reducing stray dog numbers for Gloucester City Council as well as utilising existing WRS resource and expertise. Such arrangements enable economies of scale to be realised and the continued retention of valuable assets to the benefit of Partner Authorities. The numbers of stray dogs are reducing annually, however, this is being closely monitored as the numbers are plateauing and there have been recent increases in the number of abandoned strays in other areas due to the cost of living crisis and post-COVID behaviour changes.

In addition to dog control activity, the service continutes to deal with environmental information requests and planning enquiries.

Gloucester City Council



300 250 200 150 100 50 0 Lost, Found or Stray Dogs Enivornmental Information Requests Planning

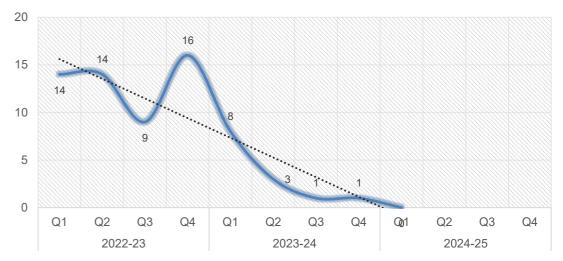
2022-23 2023-24 2024-25

South Cloucestershire

The data on this page outlines the number of planning enquiries processed by the service on behalf of South Gloucestershire Council.

South Gloucestershire, being located on the outskirts of Bristol, was subject to significant contaminative industries and activities historically. Recent pressures on brownfield development have presented the authority with a large volume of planning applications on significantly contaminated and complex sites. For a number of years, WRS has been asked to assist with this work focusing on the complex sites, so whilst numbers of referrals remain low, when presented they tend to be time consuming. Work demand is dependant on resource availability at South Gloucestershire Council and, as a consequence, WRS is retained to undertake repeat work for them when this becomes an issue.

South Gloucestershire Council



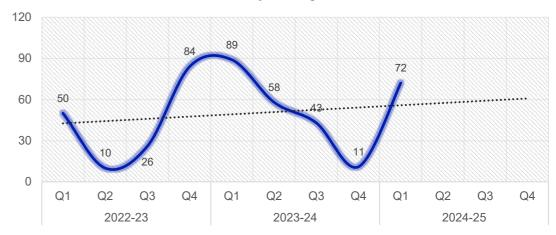
Tewkesbury

The data on this page outlines the number of dog control cases (reports of lost or stray dogs), and planning enquiries handled by the service on behalf of Tewksbury Borough Council.

The dog control work undertaken for the authority is part of a contract with two other Gloucestershire authorities to deliver the collection, kennelling, returning of dogs to owners, and rehoming of stray dog functions. The contract was renewed in ADD DATE and has been highly successful in reducing stray dog numbers for Tewkesbury Borough Council as well as utilising existing WRS resource and expertise. Such arrangements enable economies of scale to be realised and the continued retention of valuable assets to the benefit of Partner Authorities. As with other Gloucestershire and Worcestershire authorities, the numbers of stray dogs are reducing annually, however, this is being closely monitored as there have been recent increases in the number of abandoned strays in other areas due to the cost of living crisis and post-COVID behaviour changes.

In addition to dog control activity, the service continues to deal with planning enquiries and has recently been providing Private Water supplies sampling and managerial support to the Environmental Protection team at Tewkesbury.

Tewkesbury Borough Council



■2022-23 ■2023-24 ■2024-25

